



THE INTERNATIONAL EPD SYSTEM



Environmental Product Declaration

In accordance with ISO 14025:2006 and EN 15804:2012+A2:2019/AC:2021 for:

Pre-painted Aluminium (PPAL)

from

SeAH Coated Metal


SĕAH Coated Metal

Programme: The International EPD® System, <u>www.environdec.com</u>

Programme operator: EPD International AB

EPD registration number: S-P-09710
Publication date: 2023-08-22
Valid until: 2028-08-22

An EPD should provide current information and may be updated if conditions change. The stated validity is therefore subject to the continued registration and publication at www.environdec.com









General information

Programme information

Programme:	The International EPD® System			
	EPD International AB			
Adduses	Box 210 60			
Address:	SE-100 31 Stockholm			
	Sweden			
Website:	www.environdec.com			
E-mail:	info@environdec.com			

Accountabilities for PCR, LCA and independent, third-party verification

Product Category Rules (PCR)

CEN standard EN 15804 serves as the Core Product Category Rules (PCR)

Product Category Rules (PCR): Construction products 2019:14, version 1.3.0 and UN CPC code 412

PCR review was conducted by: <name and organisation of the review chair, and information on how to contact the chair through the programme operator>

Life Cycle Assessment (LCA)

LCA accountability: JongHyuk Lee (Associate), SeAH Coated Metal

Third-party verification

Independent third-party verification of the declaration and data, according to ISO 14025:2006, via:

⋈ EPD verification by individual verifier

Third-party verifier: Ik Kim, Smarteco, % Limin

Approved by: The International EPD® System

The EPD owner has the sole ownership, liability, and responsibility for the EPD.

EPDs within the same product category but registered in different EPD programmes, or not compliant with EN 15804, may not be comparable. For two EPDs to be comparable, they must be based on the same PCR (including the same version number) or be based on fully-aligned PCRs or versions of PCRs; cover products with identical functions, technical performances and use (e.g. identical declared/functional units); have equivalent system boundaries and descriptions of data; apply equivalent data quality requirements, methods of data collection, and allocation methods; apply identical cut-off rules and impact assessment methods (including the same version of characterisation factors); have equivalent content declarations; and be valid at the time of comparison. For further information about comparability, see EN 15804 and ISO 14025.







Company information

Owner of the EPD: SeAH Coated Metal

Contact:

- Phone: +82-63-469-8500

- Address: #241, Jayu-ro, Gunsan-City, Jeonbuk 54004, Republic of Korea

- Contact: Chang-ju Lee (Team Leader), changju1@seah.co.kr

Description of the organisation:

Starting with the pre-painted steel sheet business in 1998 and completing the cold-rolling production line in 2005, SeAH Coated Metal has led the steel industry as an excellent comprehensive cold-rolling plant. We have now grown into Korea's best pre-painted metal sheet manufacturer both in name and reality with the production capacity for luxurious goods by rationalizing 2CCL in 2017, revamping CGL to dual pot in 2021, and completing 3CCL in 2022.

SeAH Coated Metal provides customers with a wide range of products, including galvanized steel, aluminum-zinc alloy coated steel, pre-painted steel sheet for luxury building materials and high-end home appliances, and pre-painted aluminum sheets. Furthermore, through overseas exports, we are proudly proving our capabilities with excellent products in the world market.

All employees of SeAH Coated Metal are actively participating in safety, health, environment, and compliance management to fulfill their roles and duties as a social enterprise based on the spirit of respect for human beings.

We have acquired environmental management system ISO 14001, health and safety management system ISO 45001, and HB mark certification for eco-friendly building materials to continuously improve safety and environment. We legally comply with working hours and working conditions, and thoroughly prevent industrial accidents. In addition, we are making efforts to continuously reduce greenhouse gas emissions by disclosing carbon emission information of major products.

SeAH Coated Metal pursues fair and transparent competition based on an ethical corporate culture that adheres to basics and principles and complies with laws and regulations. Through strict and systematic compliance management that meets the global standard, we acquired the ISO 37301 certification for the compliance management system for the first time in the steel industry.

In the future, SeAH Coated Metal will change the world beautifully with leading and continuous innovation.

Product-related or management system-related certifications: ISO 9001, ISO 14001

Name and location of production site(s):

Gunsan (Head Office): #241 Jayu-ro, Gunsan-si, Jeollabuk-do





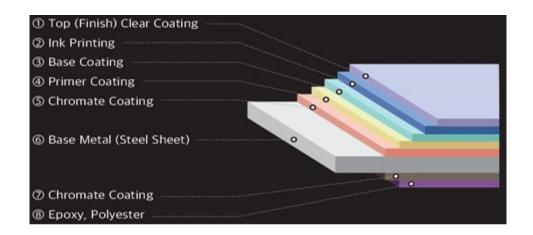


Product information

Product name: Pre-painted Aluminium (PPAL)

Product identification:

SeAH CM's color steel plate is a product that has been painted before processing, and is produced through complete pretreatment, several painting and heat treatment drying by the latest painting method based on Aluminium plates. It has excellent adhesion and excellent processability that does not cause peeling of the film even when roll forming, bending, and pressing due to its beautiful surface, so it can be widely used in various applications such as building materials, assembly metals, and home appliances. It also boasts high-quality products such as surface beauty and excellent painting properties due to the latest facilities and abundant operational technology of technical personnel. In particular, SeAH CM's excellent quality and beautiful surface products can be applied to various applications such as construction, electric and electronic sectors, and automobiles. This product is produced according to KS D 6711, JIS H 4001, ASTM B209, and EN 1396. SeAH CM has obtained standard certification from various countries such as KS Korea, JIS Japan, TISI Thailand, C3 Germany, and BIS India. In addition, SeAH CM has obtained HB certification from the Korea Air Cleaning Association.









Product specification:

The specifications of the product are described in Table 1, 2, 3, 4, and 5.

Table 1 shows dimension such as thickness and width. Table 2 shows the shape such as flatness. Table 3 shows the gloss tolerance. Table 4 shows the result of inspection for appearance and size. Table 5 shows the allowable range of defects.

Table 1 Dimension

Items	Criteria	Note
Thickness	± 0.06 mm	Shall conform to KS D 6701
Width	± 3 mm	Shall comonn to K3 D 6701

[Remark] Width Tolerance(± 1mm) is subject to the order for Unience America only

Table 2 Shape

Items		Criteria	Note		
Str	aight	4 / 2000	-		
Flatness	EDGE WAVE	4 / 1000 (0.4%)	Instrument : TARER CALICE		
Flatness	CENTER WAVE	4 / 1000 (0.4%)	Instrument : TAPER GAUGE		
BU	JRR	The deviation of the measured thickness cannot exceed 0.06 mm			

Table 3 Gloss tolerance

Specified Gloss(%)	Tolerance
71 ↑	± 10
51 ~ 70	± 7
30 ~ 50	± 5
29 ↓	± 5







Table 4 Inspection results

Method		TYPE	Color difference	Note	
Color differe	nce	SOLID	ΔE 1.2	Instrument : CR-400	
			Product Gloss 71% or higher	±10	
Gloss		60°	Product Gloss 51% to 70%	±7	
			Product Gloss 50% or less	±5	
Pencil Hardn	ess	Pencil (Mitsubishi)	F or hig (However, the pencil h may vary depending	ardness standard	
M.E.K		a round trip up and down(round trip distance 100-150 mm)	50 or more times (Metallic shall be 2 more times, depending on the characteristics of the paint) May va in principle, shut down when the pri is visible)		
C.C.E		10 X 10 X 6 mm	5 points or more (no p	eeling of coating)	
Bending	180°		4 points or more (no peeling of coating		
Demaing	180°		4 points or more (no peeling of coating)		
Impact		½ "500 g X 500 mm	5 points or more (no peeling of coating		
Chemical	Acid	5% HCI (hydrochloric acid)	24 HR (However, hi organic pigments guarante	may not be	
Resistance	Alkali	5% NaOH (Sodium Hydroxide)	24 HR (However, high metallic and organic pigments may not be guaranteed)		
Standard		RUST, CRACK, swelling, discoloration: 4 points or more, gloss retention : 70% or more, △E 1.0 €			
	Salt Spray Test (5% NaCl)		BLISTER 4 points or higher RUST 4 points or higher 500 Hr		
(5% NaCl			300		

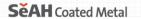






Table 5 Defect range

Items	Criteria
Pin hole	Invisible to the naked eye is allowed
Mote	Impossible to visually identify at 60CM distance is allowed
Dent	Impossible to visually identify at 60CM distance is allowed
Scratch	Impossible to visually identify at 60CM distance is allowed
Crater	Impossible to visually identify at 60CM distance is allowed
Roll mark	Impossible to visually identify at 60CM distance is allowed
Pigment scratch	Impossible to visually identify at 60CM distance is allowed
Pollution	Not allowed
Color separated	Not allowed
Discolor	Not allowed
No coating	Not allowed

Dry Film Thickness

- Top Side : Primer $5\sim10^{\mu}$, Finish $10\sim35^{\mu}$

- Back Side: Epoxy 5~10^µ







THE INTERNATIONAL EPD® SYSTEM

Packing & Marking

- Coils(for Domestic Market)

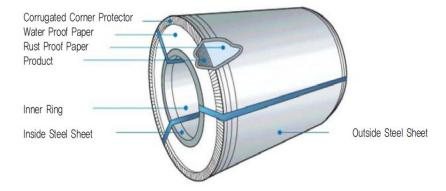


Figure 1 Product packing

- Coils(for Overseas Market)

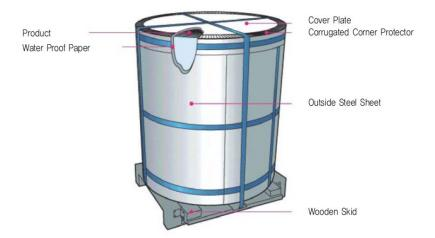


Figure 2 Product packing

- Sheet



Figure 3 Product packing







- Label (for example)




Figure 4 Product marking example

Product Application:

- Exterior material : building, office hotel, department store, gym, building canopy, plant panel, poultry farming, hog raising, the outer part of a barn, cool roofing
- Interior material : wall, ceiling panels
- container, large signboard, traffic signs, furniture
- Garage, Entrance doors, Special vehicle



Figure 5 Product Application







Manufacturing Process:

It consists of five processes. Details are shown in the Figure 6 and Table 6.

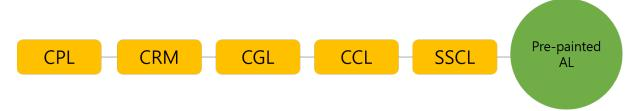


Figure 6 Manufacturing process flow

Table 6 Manufacturing process of Pre-painted AL

Process	Description
CPL (Continuous Pickling Line)	Dip in and spray the hydrochloric acid solution on the steel coil to remove the scale. Remove the remaining hydrochloric acid solution by rinsing water.
CRM (Cold Rolling Mill)	Full Hard (F/H) is produced by rolling the coil in a mill stand by a single stand six-stage reversible cooled rolled method.
CGL (Continuous Galvanizing Line)	Spray the raw material coil with a hot alkali solution to remove foreign substances from the surface. Chemical degreasing with an alkali solution and physical degreasing with brushing. Heat and anneal the strip. After plating molten zinc on the strip surface, adjust the plating thickness with air blowing and cool it. Roll to MAX 700TON and stretch. Chromium is applied to form a film and then dry. Oiling can be done as needed.
CCL (Continuous Color Line)	CCL process consists of 1CCL process and 2CCL process Both processes have similar processing flows. For 1CCL, Carry out 5 steps of cleaning, brushing, rinsing, hot water rinsing, final rinsing on the coil. Coating the chemical liquid and dry it. Do Primer coating and dry in a hot air circulating skillet. Do Finish coating and dry in a hot air circulating soboro. A strip with appropriate tension is obtained after passing through the small rolls. For 2CCL, all processes are the same as 1CCL, but pattern printing is possible. Proper surface treatment is applied to the film and the iron plate, and heat and pressure are applied simultaneously to adhere them. Various patterns are implemented by transferring ink to an iron plate. Coat and dry in the desired color. The pattern is transferred by applying pressure to the surface of the iron plate with a leather pattern and a water drop pattern. Pass the strip with appropriate tension through the small rolls and wind it up.
SSCL (Shear Slitter Combi Line)	Cut the coil into several narrow widths in the lateral direction (slitting), and cut the object by applying a pair of forces in parallel opposite to the cross-section of the object (shear)







A detailed 2CCL process diagram is shown in Figure 7.

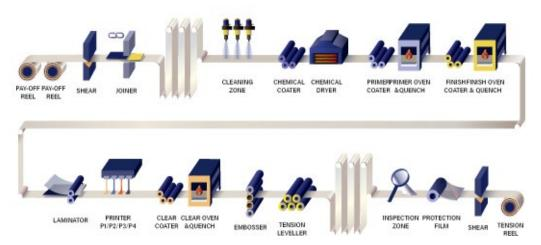


Figure 7 2CCL processes

<u>UN CPC code</u>: [412 Products of iron or steel]

Other codes for product classification: KS D 6711, JIS H 4001, ASTM B209, EN 1396

Geographical scope: Republic of Korea







LCA information

<u>Declared unit</u>: 1 tonne of PPAL (Pre-painted Aluminium)

Time representativeness: Fiscal year 2022, 12 months from January to December

<u>Database(s)</u> and <u>LCA</u> software used: Gabi 10 software system. Gabi database provides the life cycle inventory data for several of the raw and process materials obtained from upstream system. The database used are professional database, Full US extension database XVII and Ecoinvent 3.8.

<u>Electricity Mix</u>: KR: market for electricity, low voltage ecoinvent 3.8 (2019) is used in this EPD study and it has climate change impact – total, 0.70kg CO₂/kWh according to EN15804+A2(EF 3.1).

<u>Description of system boundaries:</u> Cradle to gate (Module A1–A3) is selected for the LCA study according to EN 15804 Section 5.2. The detailed information for manufacturing process from Module A3 is described in the product information above.

System diagram:

Figure 8 is a system diagram and Table 7 explains relevant life cycle stages and the definition of each module. The infrastructure and capital goods are excluded in the system boundary.

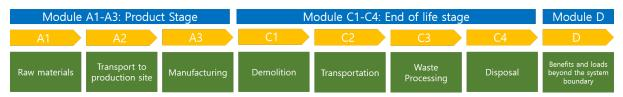
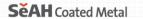


Figure 8 System diagram

Table 7 System boundary and Life Cycle

EPD Module	Life Cycle Stages	Definition
		- Extraction and processing of raw materials (e.g. mining processes) and biomass production and processing (e.g. agricultural or forestry operations)
		- Reuse of products or materials from a previous product system
A1	Raw Material Supply	- Processing of secondary materials used as input for manufacturing the product, but not including those processes that are part of the waste processing in the previous product system
		- Generation of electricity, steam and heat from primary energy resources, also including their extraction, refining and transport
		- Energy recovery and other recovery processes from secondary fuels, but not including those processes that are part of waste processing in the previous product system
A2	Transport to manufacturer	Transportation up to the factory gate and internal transport
		- Production of ancillary materials or pre-products
A3	Manufacturing	- Manufacturing of products and co-products
		- Manufacturing of Packaging





C1	De-construction demolition	deconstruction, including dismantling or demolition, of the product from the building, including initial on-site sorting of the materials
C2	Transport	transportation of the discarded product as part of the waste processing, e.g. to a recycling site and transportation of waste e.g. to final disposal.
C3	Waste processing	waste processing e.g. collection of waste fractions from the deconstruction and waste processing of material flows intended for reuse, recycling and energy recovery. Waste processing shall be modelled and the elementary flows shall be included in the inventory. Materials for energy recovery are identified based on the efficiency of energy recovery with a rate higher than 60 % without prejudice to existing legislation. Materials from which energy is recovered with an efficiency rate below 60% are not considered materials for energy recovery.
C4	Disposal	waste disposal including physical pre-treatment and management of the disposal site.
D	Reuse-Recovery- Recycling-potential	the environmental benefits or loads resulting from reusable products, recyclable materials and/or useful energy carriers leaving a product system e.g. as secondary materials or fuels.

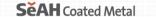






Table 8 describes the modules declared, geographical scope, share of specific data.

Table 8 Modules declared and geographical scope

	Prod	Product stage		Constructi on process stage		Use stage				En	nd of li	ife sta	ge	Res our ce rec ove ry sta ge			
	Raw material supply	Transport	Manufacturing	Transport	Construction installation	Use	Maintenance	Repair	Replacement	Refurbishment	Operational energy use	Operational water use	De-construction demolition	Transport	Waste processing	Disposal	Reuse-Recovery-Recycling- potential
Mod ule	A1	A2	А3	A4	A5	B1	B2	ВЗ	B4	B5	В6	В7	C1	C2	СЗ	C4	D
Mod ules decl ared	Х	х	Х	-	-	-	-	-	-	-	-	-	Х	Х	Х	Х	х
Geo grap hy	KR	KR	KR	-	-	-	-	-	-	-	-	-	GL O	GL O	GL O	GL O	GL O
Spe cific data use d		>90%															

X: Module declared

Scenarios for module C1-C4 and D

- De-construction demolition (C1): Energy consumption of a demolition process is on average 10kWh/m2 (Bozdag, Ö & Seçer, M. 2007). The average mass of a reinforced concrete building is about 1000 kg/m2. Therefore, energy consumption during demolition is 10kWh per declared unit, 1 metric ton. A conservative assumption has been made that the energy consumed during demolition of a steel building is the same as that of a concrete building. The source of energy is diesel fuel used by industrial equipments.
- Transport (C2): It is assumed that 100% of the waste is collected and transported to the waste treatment centre. Transportation distance to the waste treatment cetre is assumed as 300 km and the transportation method is assumed to be lorry, Euro 0-6 mix.
- Waste processing (C3): Approximately 95% of steel is assumed to be recycled based on World Steel Association, 2020.
- Disposal (C4): It is assumed that the remaining 5 % of steel is buried to landfill for final disposal.
- Reuse-Recovery-Recycling-potential (D): During the recycling process, 95% of the end-of-life product is converted into recycled steel.

^{-:} Module not declared (such a declaration shall not be regarded as an indicator of a zero result)







Excluded life cycle stages: Use phase are not included following the PCR.

<u>Cut-Off Rule:</u> Criteria were set out in the original study for the recording of material flows and to avoid the need to pursue trivial inputs/outputs in the system. Life cycle inventory data shall according to EN 15804 include a minimum of 95% of total inflows (mass and energy) per module. In order to conservatively calculate the environmental impact, it was intended to consider the environmental impact of all energy.

It is too hard to apply the cut-off criteria per module since the process flow is very complex due to the characteristics of steel production. Therefore, the scope of data collection is determined by calculating the cut-off criteria for each unit process, not based on the product system.

some materials within the cut-off criteria are included for environmental relativeness because the mass inflows such as plating material (zinc and chromium) and paint may have a crucial environmental impact. There are a few exclusions from the total mass inflows when it is difficult to find their LCA DB. Inflows not included in the LCA shall be documented in the assumptions and limitations.

Assumptions and Limitations:

- Raw material: All the plating materials in the production were considered as the inflows such as zinc, chromium and paint. When calculating the mass balance between inflows and outflows per module, the contribution of the liquid materials was calculated by applying a theoretical ratio for the steel plate. The inflows of raw material excluded according to the cut-off rule are as follows; protective film, chromium solution, chromium solution, degreaser, metal rolling oils, machine oils, hydraulic oils
- Waste: During the manufacturing stage, Module A3, the outflow does not include the waste, which is not directly related to the production. The excluded waste is the packaging of the raw material, construction wastes, wood, glass and so on. The secondary database for waste treatment was categorized into municipal waste and hazardous waste. The distance from the manufacturing plant to the place of waste treatment is set to 30km considering the site-specific data.
- Product: All kinds of scrap and dross produced from manufacturing stage are sold with considerable price and amount. Therefore, the scrap cannot be treated as waste but as co-product which needs allocation.
- Allocation: It is too hard to apply the cut-off criteria per module since the process flow is very complex due to the characteristics of steel production. Therefore, the scope of data collection is determined by calculating the cut-off criteria for each unit process, not based on the product system.







Allocation Rules:

Allocation is required if some material, energy, and waste data cannot be measured separately for the product under investigation. PCR 2019:14 Sections 4.5.1 and 4.5.2 provide guidance on the allocation of co-products and waste, respectively, and as such are further specifications of Sections 6.4.3.2 and 6.4.3.3 of EN 15804. EN 15804 defines co-products as "any of two or more marketable materials, products or fuels from the same unit process, but which is not the object of assessment" and waste as a "substance or object which the holder discards or intends or is required to discard".

Pre-consumer scrap, leaving the product system from modules A1-A3, shall be allocated as a coproduct, see Section 4.5.1. Because no omission of inputs or outputs through allocation shall be done, scrap entering a product system shall come with an environmental burden if it originated from modules A1- A3 of a previous product system, and the calculation of this burden shall be based coproduct allocation.

The allocation of co-products follows the PCR 2019:14 and Section 6.4.3.2 in EN15804 in the following order;

- 1. Allocation should be avoided.
- Allocation should be based on physical properties when (i) there is a relevant underlying
 physical relationship between the products and co-products, and (ii) the difference in revenue
 per mass (or per energy unit in case of electricity, heat or similar) from the products and coproducts is low.
- In all other cases, allocation shall be based on economic values of the products and coproducts when they leave the unit process.

PCR 2019:14 does not provide clear standard for how much difference in revenue in order to proceed economic allocation. There should be specific value for the difference in revenue. Therefore, the EPD study adopted the standard from UL Product Category Rules (PCR) Guidance for Building Related Products and Services Part A: Life Cycle Assessment Calculation Rules and Report Requirements. The standard are as follows:

"Allocation shall be based on economic values when the difference in revenue from the co-products is high. Contributions to the overall revenue of the order of 1% or less is regarded as very low. A difference in revenue of more than 25% is regarded as high."

Due to the nature of steel products, scraps occur in each unit process. If the revenue of scrap (price x production weight) from unit process is more than 1% of total revenue, economic allocation was applied because the difference between revenues is more than 25%.







Content information

Product components	Weight, kg	Post-consumer material, weight-%	Biogenic material, weight-% and kg C/kg
Aluminium Plate	979.8	0	0
Paint	13.8	0	0
Etc	6.4	0	0
TOTAL	1000	0	0
Packaging materials	Weight, kg	Weight-% (versus the product)	Weight biogenic carbon, kg C/kg
SKID (Wood 98%, rubber 2%)	25.276	2.53E-02	5.00E-01
Paper pipe (Paper)	35.289	3.53E-02	3.50E-01
Clip, Packing materials (Galvanized Iron)	36.810	3.68E-02	0
Wrapping paper (Paper 70%, Polyethylene 30%)	5.337	5.34E-03	3.50E-01
Tape, Protector (Low density polyethylene)	1.779	1.78E-03	0
Hoop (Full Hard)	6.315	6.31E-03	0
TOTAL	110.806	1.11E-01	

Dangerous substances from the candidate list of SVHC for Authorisation	EC No.	CAS No.	Weight-% per functional or declared unit
None			







Environmental Information

The LCIA results for 1 tonne of PPAL are given.

Potential environmental impact – mandatory indicators according to EN 15804

PARAMETER		UNIT	A1	A2	А3	C1	C2	C3	C4	D
Global warmin g potenti al (GWP)	TOTAL	kg CO ₂ eq.	8.82E+03	1.71E+02	4.59E+02	3.67.E+00	8.38.E+01	8.01.E+00	2.59.E-01	-1.64.E+03
	Fossil	kg CO ₂ eq.	8.91E+03	1.67E+02	4.51E+02	3.67.E+00	8.20.E+01	7.90.E+00	2.58.E-01	-1.65.E+03
	Biogenic	kg CO ₂ eq.	-8.77E+01	261E+00	7.60E+00	0	1.34.E+00	8.90.E-02	2.43.E-04	9.73.E+00
	Land use and land transfor mation	kg CO ₂ eq.	221E+00	9.21E-01	8.93E-03	0	4.74.E-01	239.E-02	243.E-04	-220.E-01
Ozone l	Ozone Depletion		1.28E-04	2.10E-10	-1.12E-07	2.05.E-10	5.09.E-12	2.60.E-06	1.07.E-07	222.E-09
Acidit	Acidification		4.26E+01	1.31E+00	4.77E+00	5.52.E-02	5.82.E-01	6.58.E-02	2.48.E-03	-4.04.E+00
Eutrophication aquatic freshwater		kg P eq.	279E-01	4.95E-04	3.61E-04	2.26.E-06	254.E-04	8.40.E-04	241.E-05	-3.84.E-04
Eutrophication marine		kg N eq.	5.88E+00	6.33E-01	1.48E-01	222.E-02	2.88.E-01	232.E-02	8.62.E-04	-6.48.E-01
	hication estrial	Mole of N eq.	6.46E+01	7.00E+00	1.55E+00	243.E-01	3.19.E+00	2.53.E-01	9.42.E-03	-5.81.E+00
Formation of photochemical ozone		kg NMVOC eq.	1.87E+01	1.25E+00	9.46E+00	6.47.E-02	5.42.E-01	7.30.E-02	274.E-03	-263.E+00
Depletion of abiotic resources - minerals & metals		kg Sb eq.	241E-03	1.39E-05	4.00E-06	0	7.13.E-06	223.E-05	6.01.E-07	-9.34.E-03
Depletion of abiotic resources - fossil		MJ	1.19E+05	231E+03	8.47E+03	1.02.E+02	1.14.E+03	1.85.E+02	7.38.E+00	-1.64.E+04
Water Use		m3 eq.	1.39E+03	1.48E+00	1.04E+01	0	7.62.E-01	6.62.E+00	3.39.E-01	-1.11.E+02

The main raw material of PPAL is aluminium, so it has a relatively higher carbon emission factor than other steel products.







Additional mandatory and voluntary impact category indicators

Results per functional or declared unit								
Indicator	Unit	A1-A3	C1	C2	С3	C4	D	
GWP-GHG ¹	kg CO ₂ eq.	9.53E+03	3.67E+00	8.24E+01	7.92E+00	2.59E-01	-1.65E+03	

Use of resources according to EN 15804

PARAMETER	UNIT	A1	A2	А3	C1	C2	C3	C4	D
Use of renewable primary energy (PERE)	MJ	5.14E+04	1.25E+02	1.66E+01	0	6.45.E+01	2.29.E+00	6.40.E-02	6.48.E+02
Primary energy resources as raw materials (PERM)	MJ	0	0	0	0	0	0	0	0
Total use of renewable primary energy resources (PERT)	MJ	5.14E+04	1.25E+02	1.66E+01	0	6.45.E+01	229.E+00	6.40.E-02	6.48.E+02
Use of non- renewable primary energy (PENRE)	MJ	1.19E+05	231E+03	8.47E+03	1.02.E+02	1.14.E+03	1.85.E+02	7.38.E+00	-1.64.E+04
Non-renewable primary energy resources used as raw materials (PENRM)	MJ	0	0	0	0	0	0	0	0
Total use of non- renewable primary energy resources (PENRT)	MJ	1.19 E+ 05	231E+03	8.47E+03	1.02.E+02	1.14.E+03	1.86.E+02	7.39.E+00	-1.64.E+04
Input of secondary material (SM)	Kg	0	0	0	0	0	0	0	0
Use of renewable secondary fuels (RSF)	MJ	0	0	0	0	0	0	0	0
Use of non- renewable secondary fuels (NRSF)	MJ	0	0	0	0	0	0	0	0
Use of net fresh water (FW)	m3 eq.	1.23E+02	1.42E-01	9.37E+00	0.00.E+00	7.30.E-02	1.54.E-01	7.88.E-03	-1.67.E+02

_

 $^{^{1}}$ This indicator accounts for all greenhouse gases except biogenic carbon dioxide uptake and emissions and biogenic carbon stored in the product. As such, the indicator is identical to GWP-total except that the CF for biogenic CO₂ is set to zero.







Waste production and output flows

PARAMETER	UNIT	A1	A2	А3	C1	C2	С3	C4	D
Hazardous Waste Disposed	kg	6.83E-06	1.06E-08	1.87E-08	0	5.45.E-09	0	0	-1.23.E-04
Non-hazardous Waste Disposed	kg	240E+03	3.17E-01	4.73E+00	0	1.63.E-01	0	5.00E+01	1.99.E+02
Radioactive Waste Disposed	kg	6.54E+00	2.72E-03	1.73E-02	0	1.40.E-03	0	0	1.80.E-03
Components for Reuse	kg	0	0	0	0	0	0	0	0
Material for Recycling (MFR)	kg	0	0	0	0	0	0	0	0
Materials for Energy Recovery (MER)	kg	0	0	0	0	0	0	0	0
Exported Electricity Energy (EEE)	MJ	0	0	0	0	0	0	0	0
Exported Thermal Energy (EET)	MJ	0	0	0	0	0	0	0	0

Information on biogenic carbon content

Results per declared unit								
BIOGENIC CARBON CONTENT	Unit	QUANTITY						
Biogenic carbon content in product	kg C	0						
Biogenic carbon content in packaging	kg C	8.41E+00						

Note: 1 kg biogenic carbon is equivalent to 44/12 kg CO₂.







References

- The International EPD® System, The International EPD® System is a programme for type III
 environmental declarations, maintaining a system to verify and register EPD®s as well as
 keeping a library of EPD®s and PCRs in accordance with ISO 14025, www.environdec.com
- Product Category Rules (PCR): Construction products 2019:14, version 1.3.0
- General Programme Instructions of the International EPD® System. Version 4.0
- UL Product Category Rules (PCR) Guidance for Building Related Products and Services Part
 A: Life Cycle Assessment Calculation Rules and Report Requirements, UL 10010 Sixth Edition, Dated March 28, 2022
- ISO 14020:2000 Environmental labels and declarations General principles
- ISO 14025:2006 Environmental labels and declarations Type III environmental declarations
 Principles and procedures
- ISO 14040:2006 Environmental management- Life cycle assessment Principles and framework
- ISO 14044:2006 Environmental management Life cycle assessment Requirements and guidelines
- O. Bozdag and M. Secer, "Energy Consumption of RC Buildings during Their Life Cycle," Sustainable Construction, Materials and Practices: Challenge of the Industry for the New Millennium, Minho, 12-14 September 2007